





**Orlando, FL, USA** July 20 - 25, 2019

# Agile Systems Engineering Life Cycle Model for Mixed Discipline Engineering

Rick Dove Paradigm Shift International dove@parshift.com Bill Schindel ICTT System Sciences schindel@ictt.com

# Agile Systems Engineering Life Cycle Model (ASELCM)



An INCOSE Project to...

□ Discover generic principles/patterns that are necessary for effective agile systems engineering of SW/FW/HW projects

Publish informative case studies

Build evidence-based generic agile-SE life cycle model to inform effective implementation – as an INCOSE Product

And ...

Provide material for next INCOSE Handbook revision

□ Influence published standards evolution

# Value Proposition for Agile Systems Engineering



Faster, lower cost system development? An appealing argument, at the business level.

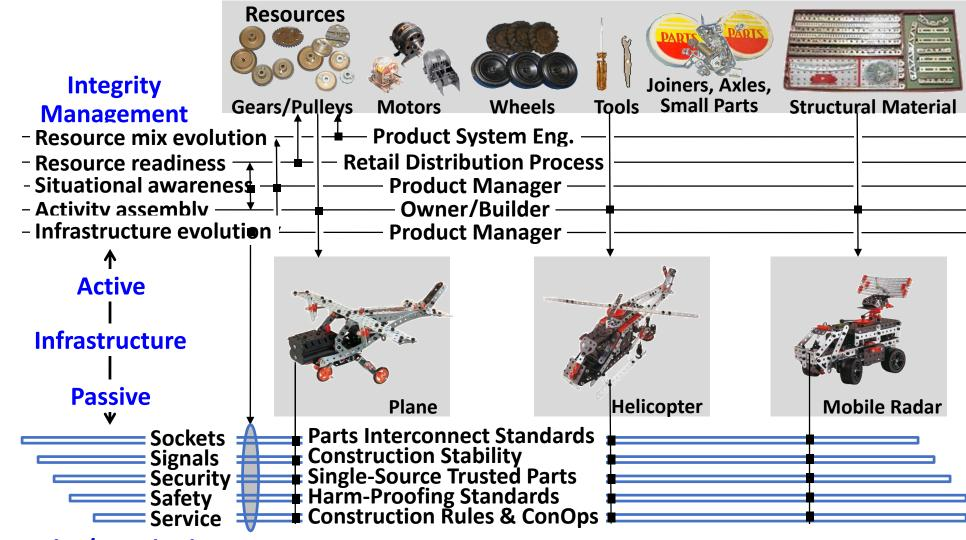
But to achieve this, a different value proposition is needed at the engineering level:

Minimization of project risk and rework.

# Agile Architecture Pattern (AAP) Enables Agility Notional Concept: System Response-Construction Kit



Details in www.parshift.com/s/140630IS14-AgileSystemsEngineering-Part1&2.pdf



**Rules/Standards** 

attributed copies permitted

4

# **Sustaining Agility Requires ...**

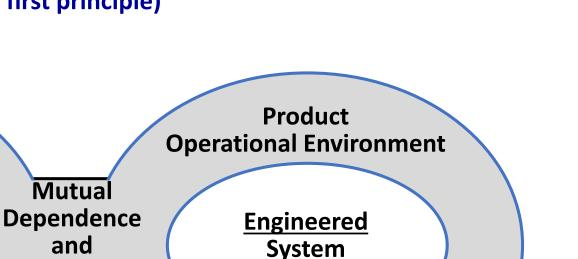


- Proactive awareness of situations needing responses
- Effective options appropriate for responses
- Assembly of timely responses

**Five Agility-Sustaining Responsibilities:** 

- **1. Resource Mix Evolution**
- 2. Resource Readiness
- 3. Situational Awareness
- 4. Response Assembly
- 5. Infrastructure Evolution

#### Two different systems with synergistic dependencies (a first principle)



Engineering System in Operation Mutual Dependence and Synergistic Learning

Caprice Uncertainty Risk Variation Evolution

**Process** 

**Operational Environment** 

System in Operation

Caprice Uncertainty Risk Variation Evolution

You can't have an agile engineering process if it doesn't engineer an agile product (and vice versa)

attributed copies permitted



# **ASELCM Project Findings**

The IS19 paper discusses:

- 1. Agile SE Life Cycle Model Framework
- 2. CURVE Framework Characterizing the Problem Space
- 3. Operational Principles
- 4. ASELCM Pattern of Three Concurrent Systems
- 5. Concept of Information Debt
- 6. General Agile SE Response Requirements

Above covered in the IS19 paper

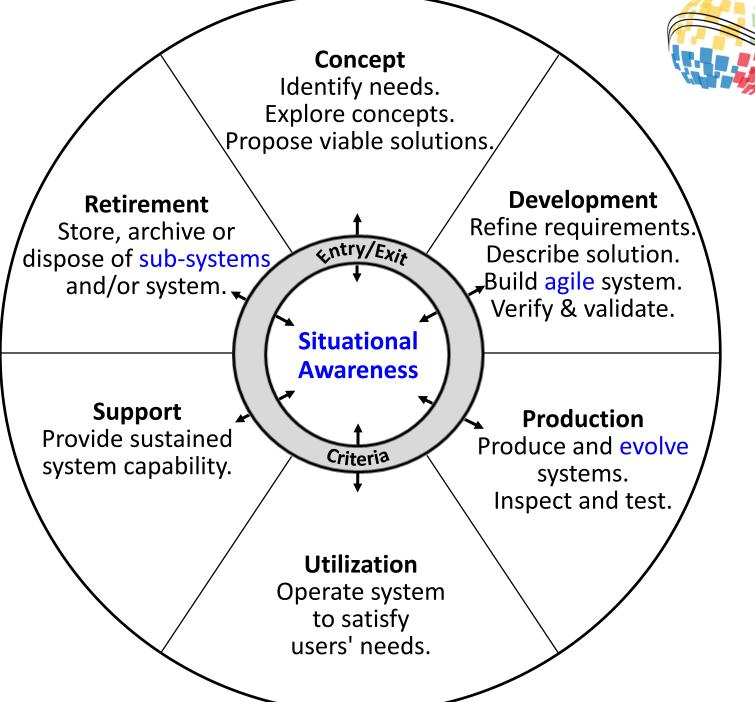
Here we add a 7<sup>th</sup> finding:

7. Continuous Integration Platform

# Agile SE Life Cycle Model Framework

Asynchronous/Concurrent Stages. Consistent with ISO/IEC/IEEE 24748-1:2018

### Situational Awareness Engages System Evolution Stages/Tasks



8

# **CURVE Framework for Characterizing the Problem Space**



Internal and external environmental forces that impact process and product as systems

**Caprice: unanticipated system-environment change** (randomness among unknowable possibilities)

**Uncertainty: kinetic and potential forces present in the system** (randomness among known possibilities with unknowable probabilities)

**Risk:** relevance of current system-dynamics understanding (randomness among known possibilities with knowable probabilities)

Variation: temporal excursions on existing behavior attractor (randomness among knowable variables and knowable variance ranges)

**Evolution:** experimentation and natural selection at work (relatively gradual successive developments)

# **Operational Principles**



#### **Sensing** (observe, orient)

- External awareness (proactive alertness)
- Internal awareness (proactive alertness)
- Sense making (risk & opportunity analysis, trade space analysis)

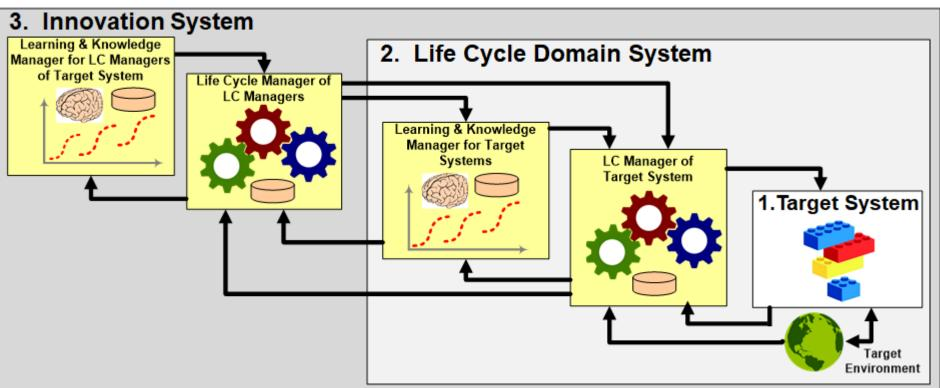
#### **Responding** (decide, act)

- Decision making (timely, informed)
- Action making (invoke/configure process activity for the situation)
- Action evaluation (validation & verification)

**Evolving** (improve above with more knowledge and better capability)

- Experimentation (variations on process ConOps)
- Evaluation (internal and external judgement)
- Memory (evolving culture, response capabilities, and process ConOps)

# **ASELCM Pattern of Three Concurrent Systems**



- System-1 is the target system under development.
- System-2 includes the basic systems engineering development and maintenance processes, and their operational domain that produces System-1.
- System-3 is the process improvement system, called the system of innovation that learns, configures, and matures System-2.

#### The Innovation System is responsible for situational awareness and evolution, the provider of operational agility.

# **Concept of Information Debt**

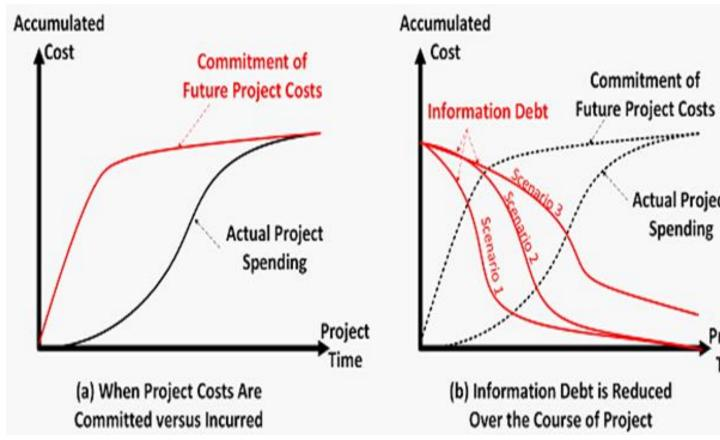
**Actual Project** 

Spending

Project

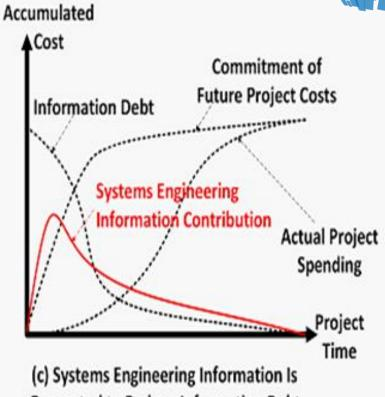
Time





Future costs of a project become committed early by SE decisions. One of the traditional arguments for early stage SE investment.

Will project end with outstanding information debt: a "working system" but an interest penalty caused by shortage of needed information?



Generated to Reduce Information Debt

SE information must be generated (e.g., reqs, architectures, risk assessments, etc.) early enough in the project.

# **General Agile SE Response Requirements**



Domain		Response Requirements	
Proactive	Creation	<ul> <li>Opportunity &amp; risk awareness</li> <li>Response actions/options</li> </ul>	<ul><li>Acculturated memory</li><li>Decisions to act</li></ul>
	Improvement	<ul> <li>Awareness/Sensing</li> <li>Memory in culture, options, ConOps</li> </ul>	• Action/option effectiveness
	Migration	•New fundamentally-different types of opportunities and risks	
	Modification (Capability)	<ul> <li>Actions appropriate for needs</li> <li>Personnel appropriate for actions</li> </ul>	
Reactive	Correction	<ul><li>Insufficient awareness</li><li>Ineffective actions/options</li></ul>	<ul> <li>Wrong decisions</li> </ul>
	Variation	<ul><li>Effectiveness of actions/options</li><li>Effectiveness of evaluation</li></ul>	
	Expansion (Capacity)	<ul> <li>Capacity to handle 1-? actions simultaneously</li> </ul>	
	Reconfigu- ration	<ul><li>Elements of an action</li><li>Response managers/engineers</li></ul>	

### **Continuous Integration Platforms - Context**

Agile SE processes deal with changing knowledge and environment.

- They learn and employ that learning during SE process operation.
- They modify/augment product-development work-in-process.

Integration Platforms for Agile SE employ/enforce AAP Structure Agile software development processes (silently) rely on AAP platforms.

- Program code development employs an object-oriented AAP development platform (e.g., C++, Java, Eclipse).
- Web code development employs a loosely-coupled modular AAP inherent with hyperlinked web-pages.

Agile hardware development doesn't have off-the-shelf AAP platforms.

- Proprietary Product-Line-Engineering employs AAP.
- Proprietary Open System Architecture (OSA) employs AAP.
- Proprietary Live-Virtual-Constructive platforms employ AAP.





# **Agile Systems Engineering Goals**



produce an innovative result,

produce a "success-assured" result,

produce a sustainable result,

rapidly.

Rework is the bane of Rapid.

# **Continuous Integration Platform**



<u>Need:</u> Minimize rework (common value across all disciplines).

**Intent:** An agile Continuous Integration Platform (CIP), that enables and facilitates...

- An asynchronous continuous test capability (less rework).
- Early detection of integration issues (less rework).
- WIP feedback demos to users/customers/management (less rework).
- DevOps/DevSecOps collaborative development interaction (less rework).
- Alternative/prototype experimentation (less rework).
- A set-based knowledge-development test stand (less rework).

Less rework is a value common to all engineering disciplines.

# **Continuous Integration Platform Examples**



SpaWar Case Study – two+ unmanned ground vehicles with continuously evolving devices and device wip for multiple simultaneous projects.

Rockwell Case Study – every project has an Integrated Computing Platform – a Rockwell-built scalable circuit card rack with supporting power and cabling that can accommodate multiple evolving circuit boards (FPGA dev boards, prior developed boards, wip boards), and interface with external devices and computers for evolving software and firmware.

Lockheed IFG Case Study – Agile Non-Target Environment (ANTE). Conceptually similar to a Live, Virtual, Constructive (LVC) environment, used to compose an integrated system early. ANTE integrates simulated devices, real devices, lower fidelity COTS proxy devices, IFG software work-in-process, and operators. Subcontractors are required to provide device simulations to ANTE specs.

Northrop Grumman Case Study – a software SoS hub developed with a DevOps, Scrum and SAFe-like operational model on an Eclipse platform, in two-week development and test sprints that produce a user demonstrable wip capability.

VSILs (Virtual System Integration Labs) – so called because they employ a mixed simulation and real device integrated wip system, and/or employ internet connected remote devices and simulations at different physical locations.

## **INCOSE ASELCM "Product" in Process**



First draft for review targeted for end of 2019.

Reviewers will be invited from an international cross section of INCOSE-member organizations.

**Principle review questions:** 

- 1. is this useful to your organization,
- 2. what parts are most useful,
- 3. what would improve usefulness.

Final draft for INCOSE publication targeted for end of 2020.