



Los Angeles, CA, USA January 28 - 31, 2017

## System and Analysis Integration for Production & Logistics Systems

Conrad Bock<sup>a</sup>, Leon McGinnis<sup>b</sup>, & Timothy Sprock<sup>a</sup>

<sup>a</sup> National Institute of Standards and Technology, <sup>b</sup> Georgia Tech

www.incose.org/IW2017



### Outline

- Digital Thread
- What are the fundamental challenges?
- Why & What are DELS
  - Commonalities First, Specifics Later
- Why is this interesting to the MBSE Initiative
- What do we want?







### Digital Thread

- <u>Digital Thread</u>: platform for information to integrate product design, production and logistics systems design, and later stages of product lifecycle (sustainment)
- Design for Manufacturing: product/production design integration
- <u>Production System Design Methodology</u>: Processes, decision-making support, and analysis tools
  - Without a reference model you can't do it right today in a non ad-hoc way.
     Even with a reference model, you can't do it throughout the product's lifecycle since all of the analysis models have to be built by hand.







### The SE "Vee" for both product & process

System Development	System Process Development		
Con Ops	Global supply chain concept		
Requirements/ Architecture	Technical capabilities and capacities, SC architecture		
Detailed Design	Sourcing plan, facility design, planning/control concepts		
Implement	Virtualize, test concepts, program roll-out		
Integrate, Test, Verify	Global SC simulation, contingency analyses, standards,		
System V&V	Deployment		
Operations & Maintenance	Operations		







### Computational support

CAD, FEA, CFD, PDM/PLM, REQUIREMENTS, SysML, and many more; increasing levels of integration and interoperability

Use models to specify, analyze, integrate, simulate, verify, validate—virtually, across disciplines

Excel, Visio, some CAD, optimization, simulation; not integrated, not interoperable

Use documents to specify and communicate, independent *ad hoc* models to support decision making

ines	relopment	System Process Development	
7	Ops	Global supply chain concept	
A	iirements/ tecture	Technical capabilities and capacities	
Deta	ed Design	SC architecture, sourcing plan, facility design, planning/control concepts	
Implement		Virtualize, program roll-out	
Integrate, Test, Verify		Global SC simulation, contingency analyses	
System V&V		Deployment	
Operations & Maintenance		Operations	







### Fundamental Challenges

- (Lack of) Common semantics & syntax for specifying production systems (reference model)
  - Difficulty of integration in PDM/PLM systems
- Time and expense of hand-coding analysis models (imagine if every FEA/CFD required a simulation engineer to hand-code the model)
  - Very limited decision support to production system engineers
- (Lack of) An engineering design methodology for production systems
  - Very difficult to capture/re-use learnings from experience—lots of tacit rather than explicit knowledge







### What are DELS?

**Discrete event logistics systems (DELS)** are a class of dynamic systems that are defined by the transformation of discrete flows through a network of interconnected subsystems.

These systems share a common abstraction, i.e. *products* flowing through *processes* being executed by *resources* configured in a *facility* (PPRF).

#### **Examples include:**

- Supply chains
- Manufacturing systems
- Transportation
- Material handling systems
- Storage systems

- Humanitarian logistics
- Healthcare logistics
- Semiconductor manufacturing
- Reverse and Remanufacturing Logistics
- And many more ...
- > Fundamentally, these systems are very similar, and often DELS are actually composed of other DELS.
- > This similarity (and integration) produces a common set of analysis approaches that are applicable across the many systems in the DELS domain.







### Interest to MBSE Community

- Bring a different domain into the INCOSE community
  - In the design of logistics systems, we don't have good SE tools and practices
- Why can INCOSE have a big impact on this domain?
  - In addition to the SE best practices, MBSE has been transformative!
  - Explicit modeling and design methods
    - Consensus on how we talk about our artifacts and design them
  - Want to learn from MBSE community
- What are the things we need to do to have an impact:
  - Reference models, common design process, conforming and supporting analysis models and tools.
  - Build a community around a shared vision of DELS MBSE







### It's (long past) time to bring the power of (model based) systems engineering to production systems and global supply chains!

What does it take to do that?

Where are we in the journey?

#### **Tuesday @ 8:10am in MBX/Ecosystems**

leon.mcginnis@isye.gatech.edu timothy.sprock@nist.gov conrad.bock@nist.gov









Los Angeles, CA, USA January 28 - 31, 2017

# MBSE for Discrete Event Logistics Systems (DELS)

Conrad Bock<sup>a</sup>, Leon McGinnis<sup>b</sup>, & Timothy Sprock<sup>a</sup>
<sup>a</sup> National Institute of Standards and Technology, <sup>b</sup> Georgia Tech

www.incose.org/IW2017



It's (long past) time to bring the power of (model based) systems engineering to production systems and global supply chains!

What does it take to do that?

Where are we in the journey?







### Outline

- What are DELS?
- What are the fundamental challenges for DELS?
- Why do we need system models and MBSE?
  - What are the types of analysis models and problems we're interested in for DELS (SAI)?
- Where are we now?
  - What is contained in the DELS reference model?
  - System-Analysis Integration Use Case
- Where do we want to go?







### What are DELS?

**Discrete event logistics systems (DELS)** are a class of dynamic systems that are defined by the transformation of discrete flows through a network of interconnected subsystems.

These systems share a common abstraction, i.e. products flowing through processes being executed by resources configured in a facility (PPRF).

#### **Examples include:**

- Supply chains
- Manufacturing systems
- Transportation
- Material handling systems
- Storage systems

- Humanitarian logistics
- Healthcare logistics
- Sustainment Logistics
- Reverse and Remanufacturing Logistics
- And many more ...
- > Fundamentally, these systems are very similar, and often DELS are actually composed of other DELS.
- ➤ This similarity (and integration) produces a common set of analysis approaches that are applicable across the many systems in the DELS domain.







### Fundamental Challenges

- (Lack of) Common semantics & syntax for specifying production systems (reference model)
  - Difficulty of integration in PDM/PLM systems
- Time and expense of hand-coding analysis models
  - Imagine if every FEA/CFD required a simulation engineer to hand-code the model
  - Very limited decision support to production system engineers
- (Lack of) An engineering design methodology for production systems
  - Very difficult to capture/re-use learnings from experience—lots of tacit rather than explicit knowledge







### Outline

- What are DELS?
- What are the fundamental challenges for DELS?
- Why do we need system models and MBSE?
  - What are the types of analysis models and problems we're interested in for DELS (SAI)?
- Where are we now?
  - What is contained in the DELS reference model?
  - System-Analysis Integration Use Case
- Where do we want to go?







### Need for Model-Based Methods

- Current methods and tools are limited for production systems engineering
  - Formal specification & analysis automation
  - Design and teaching
- Documentation & Organization of Knowledge
  - Existing Systems Models (industry)
  - Existing Analysis Models (academia)
- Bridge between system and analysis models
  - Interoperability between different analysis models of the same system
  - Greater reusability of analysis: collaboration and automation
  - Modeling & Simulation Interoperability (MSI); Systems Analysis Integration (SAI)

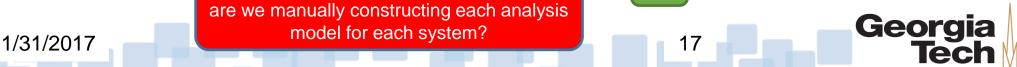




### System Model to Analysis Model Transformation: Status Quo – Manual Ad-Hoc Analysis Generation

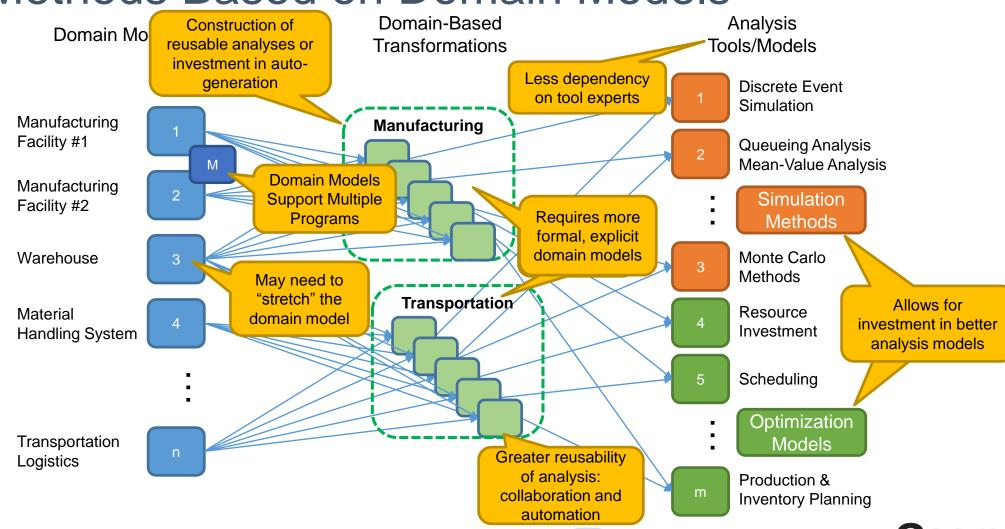
Ad-hoc analysis **Analysis Domain Models** models/transformations Tools/Models May require Implicit domain Discrete Event analysis tool models; based on Simulation experts Manufacturing IT data models leaves some details Facility #1 Queueing Analysis out-and lots of Mean-Value Analysis tacit knowledge Manufacturing **Custom-Built** Simulation Facility #2 Manufacturing Methods Simulation Evaluate: Cost. Monte Carlo Warehouse Throughput, Methods Cycle Time. Packages of Reliability, Risk Resource analyses based on Material specific system and Investment Handling System specific desired analyses Scheduling Optimization **Transportation** Models Logistics Production & If our analysis methods are so similar, why Inventory Planning





## System Model to Analysis Model Transformation: M2M Methods Based on Domain Models



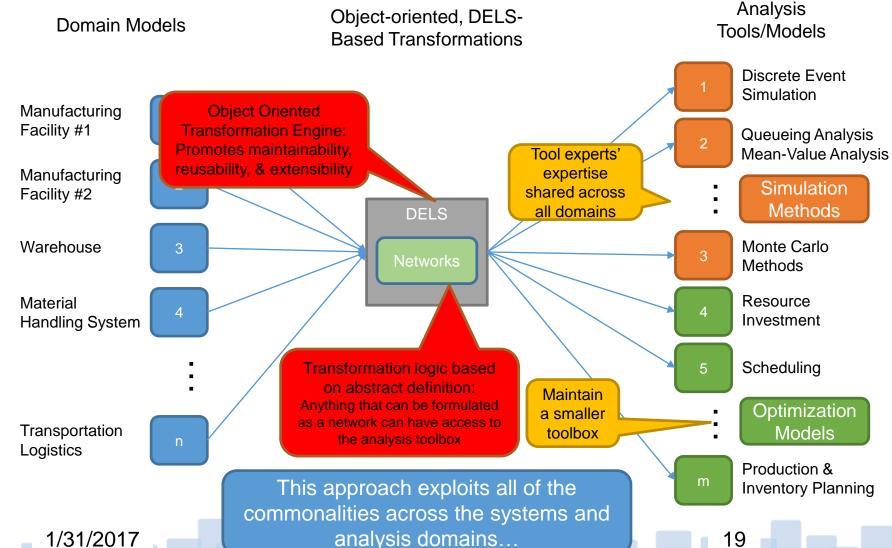




Georgia Tech

### System Model to Analysis Model Transformation: M2M Methods Based on DELS Abstraction

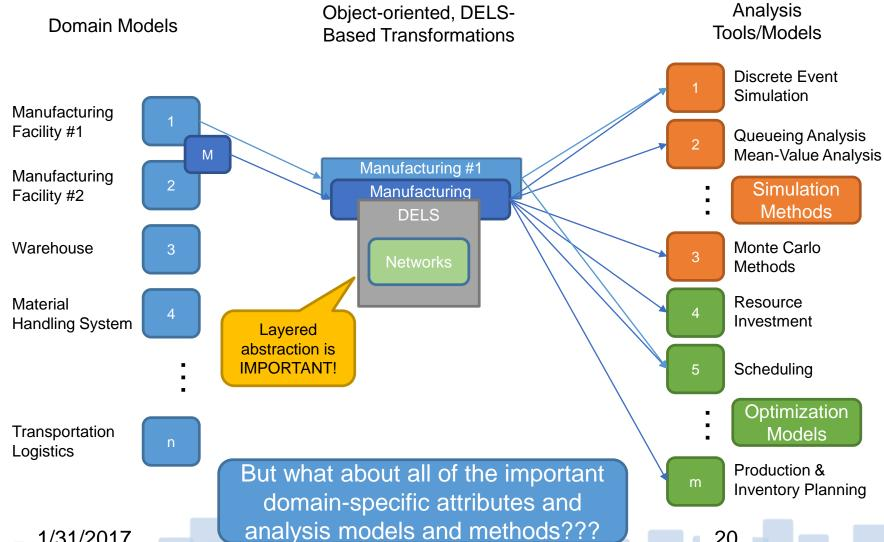




National Institute of Standards and Technology U.S. Department of Commerce

Georgia Tech

### System Model to Analysis Model Transformation: Extending M2M Methods Based on DELS Abstraction





Georgia Tech



### Outline

- What are DELS?
- What are the fundamental challenges for DELS?
- Why do we need system models and MBSE?
  - What are the types of analysis models and problems we're interested in for DELS (SAI)?
- Where are we now?
  - What is contained in the DELS reference model?
  - System-Analysis Integration Use Case
- Where do we want to go?







### **DELS Reference Model**

- Network Abstraction (Structural)
  - Abstraction: Networks, Flow Networks, Process Networks
- System Behavior (Plant)
  - Abstraction: Product, Process, Resource, Facility + Task
- Control
  - Admission, Sequencing, Resource Assignment, Routing, & Resource State
- Domain-specific Reference Models
  - Production (Make), Warehousing (Store), Transportation (Move)
  - Supply Chains, Healthcare Logistics, etc.



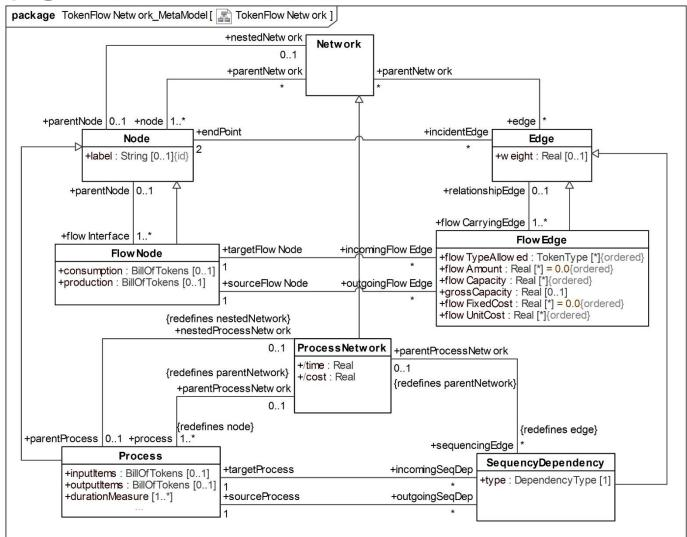




### **Network Abstraction**

### Networks, Flow Networks, and Process & Queueing Networks

- Form the basis of many analysis methods in the industrial engineering and operations research (IEOR) domain.
- Abstract and reusable across many related domains



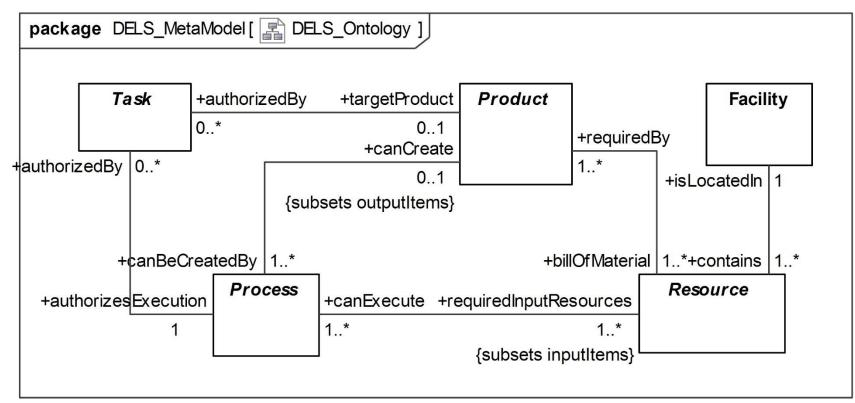




### DELS Behavior – Product, Process, Resource,

**Facility** 

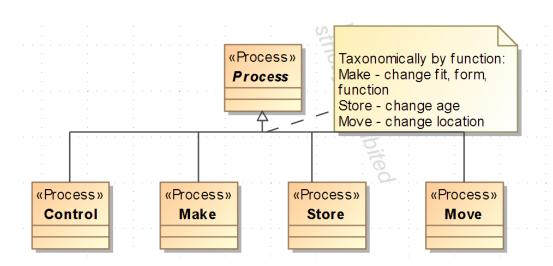
Fundamental concepts necessary to describe the behaviors of which the DELS is <u>capable</u>.





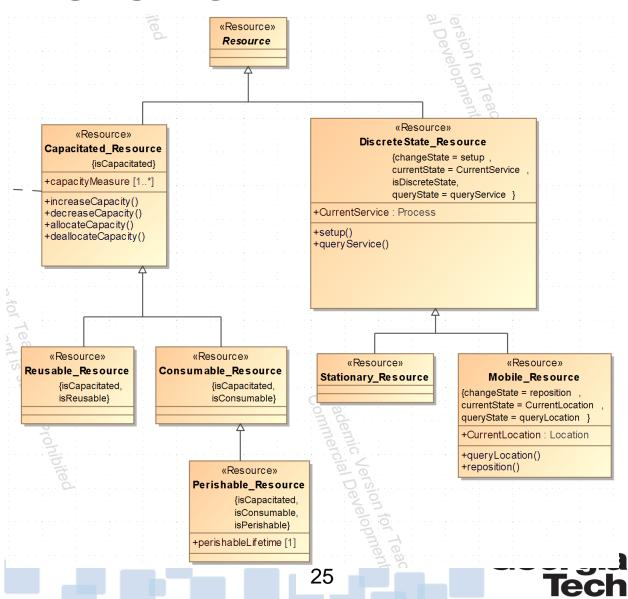


### Taxonomies of DELS Behavior



Can be elaborated to support more expressive and fine-grained system models, capturing more particular aspects of classes of systems.



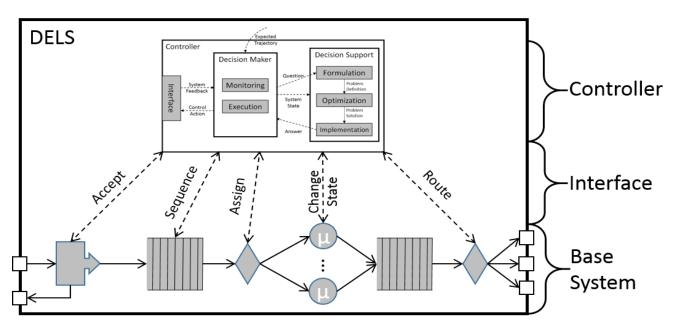




### **Operational Control**

Functional mechanisms that manipulate flows of tasks and resources through a system in real-

time, or near real-time.



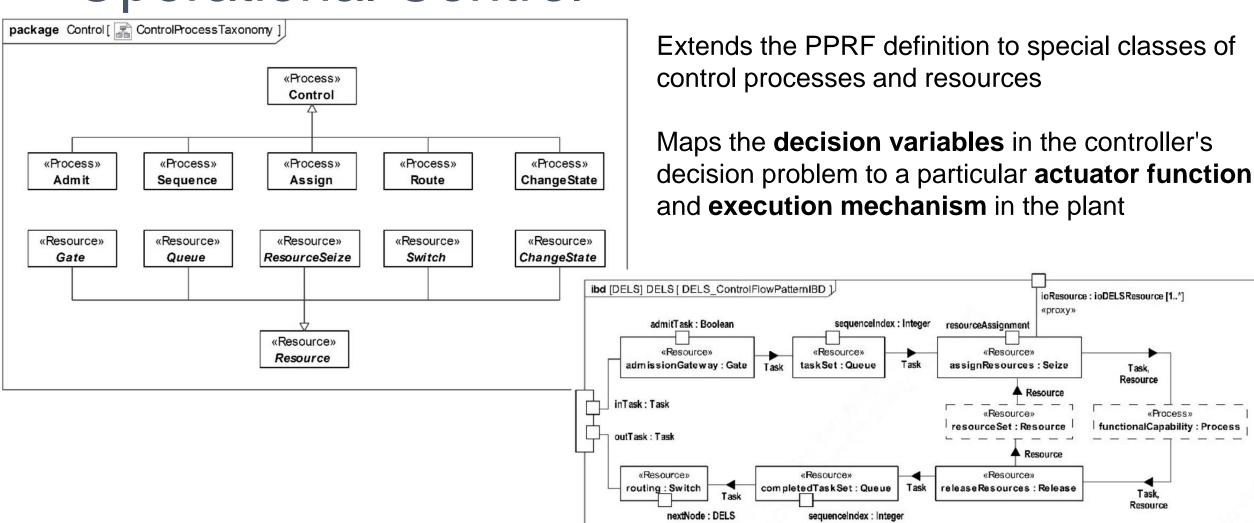
- Which tasks get serviced? (Admission/Induction)
- When {sequence, time} does a task get serviced? (Sequencing/Scheduling)
- Which resource services a task? (Assignment/Scheduling)
- Where does a task go after service? (Routing)
- What is the state of a resource? (task/services can it service/provide)







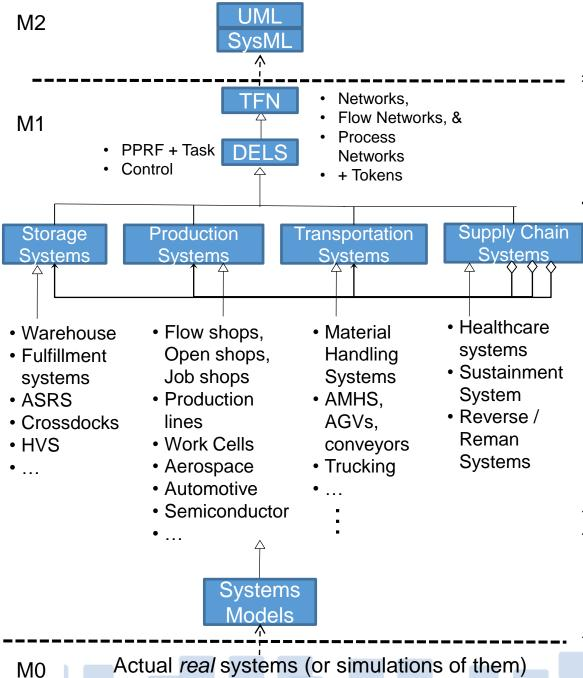
### **Operational Control**





National Institute of

Standards and Technology U.S. Department of Commerce



#### Language Layer

May also include a **TFN & DELS DSL** 



#### Top of M1

- **DELS Reference model**
- **Network Abstractions**
- **PPRF** Domain Ontology
- **PPRF Taxonomies & Model** Libraries
- **Control Patterns**

#### Middle of M1

- (sub-) Domain-specific reference models and architectures
- Generalization Set aligns with STORE, MAKE, & MOVE processes

#### Bottom of M1

- **System Models**
- "as-built" or "specification" models





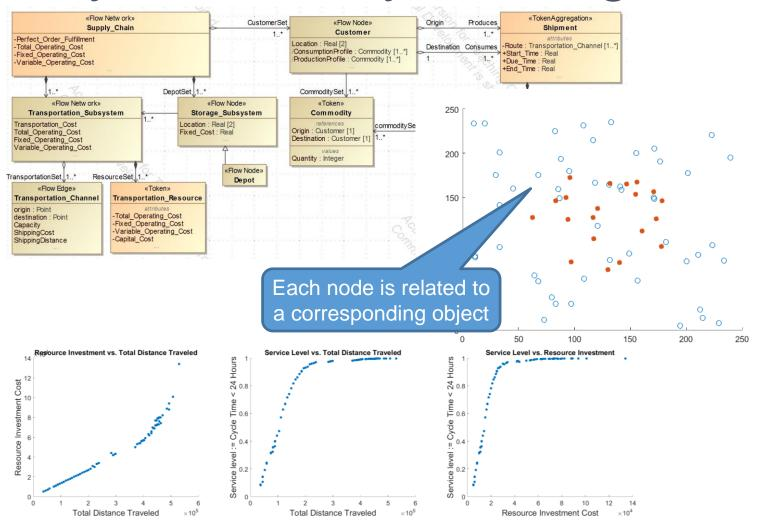
### Outline

- What are DELS?
- What are the fundamental challenges for DELS?
- Why do we need system models and MBSE?
  - What are the types of analysis models and problems we're interested in for DELS (SAI)?
- Where are we now?
  - What is contained in the DELS reference model?
  - System-Analysis Integration Use Case
- Where do we want to go?





### System-Analysis Integration – Use Case



#### Strategy:

- Start with a system model or a reference model
- Generate an analysis model from the system model
- Use analysis model to support design decision making
- OR connect to an optimization model and search for candidate designs



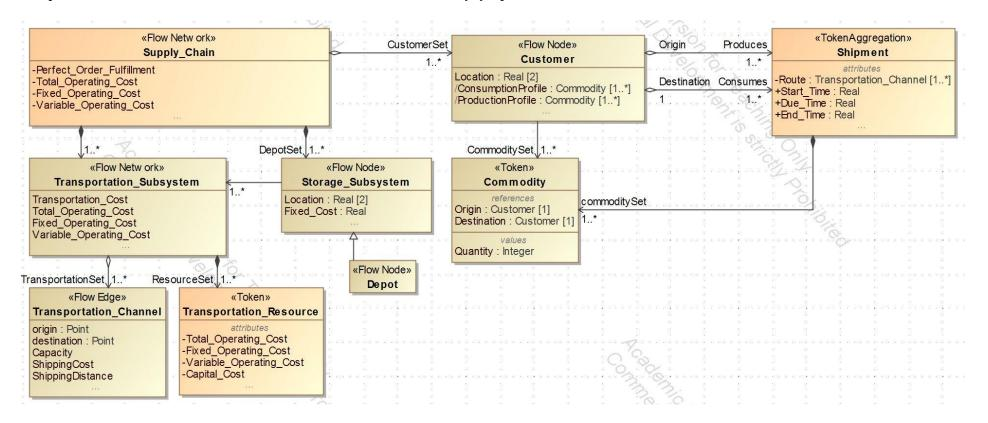




### Reference Models

Domain-specific reference model provides a pattern for constructing conforming system instance models and analysis models.

> The system of interest is a distribution supply chain.





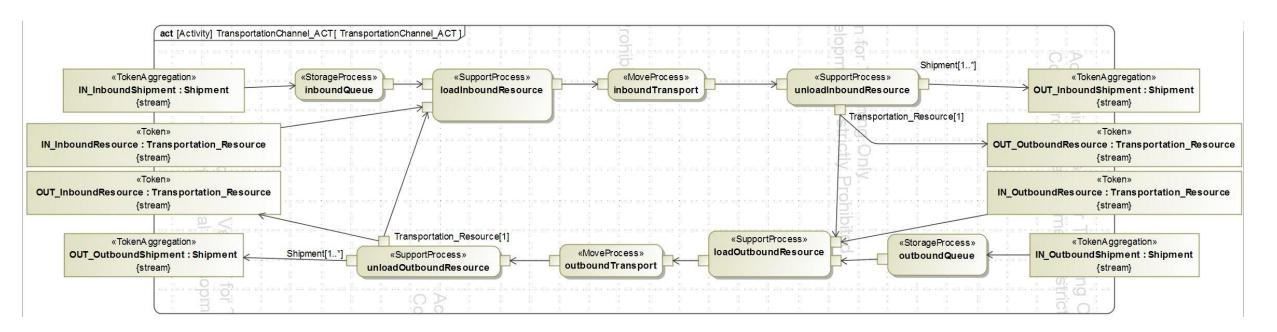




### Transportation Channel Behavior

A formal specification of the behavior of the transportation channel provides a template for constructing the corresponding (simulation) analysis component.

- > Component-based generative methods for simulation models
- > V&V of model library components, compose models from components





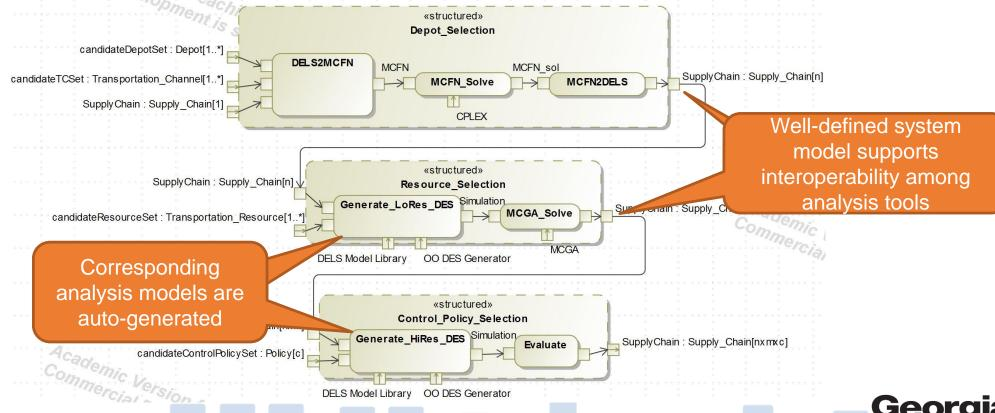




### Analysis Methodology Overview

Hierarchical design methodology uses tailored simulation optimization methods at each level to optimize the structure, behavior, and control of the DELS

➤ Generate a large number of candidate solutions with corresponding simulation models specified at varying levels of aggregate, approximation, and resolution

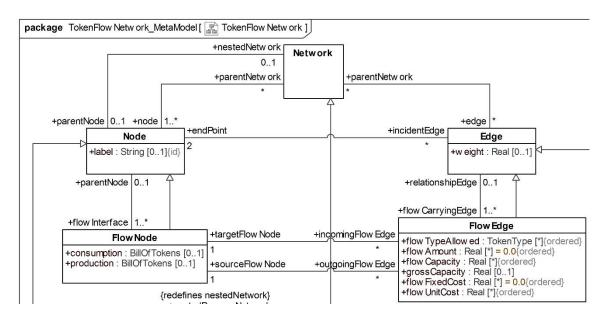








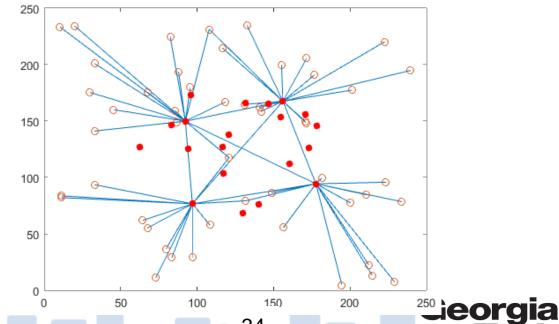
### Optimize Network Structure – Where to put the depots?



- Abstract the Supply Chain model to a Flow Network model that forms the backbone of the analysis model
  - Aggregate and approximate the flows and costs
- Solve MCFN using a COTS solver (CPLEX)

**Goal**: Reduce the computational requirements of optimizing the distribution network structure.

**Strategy**: Formulate and solve a corresponding multi-commodity flow network and facility location problem.

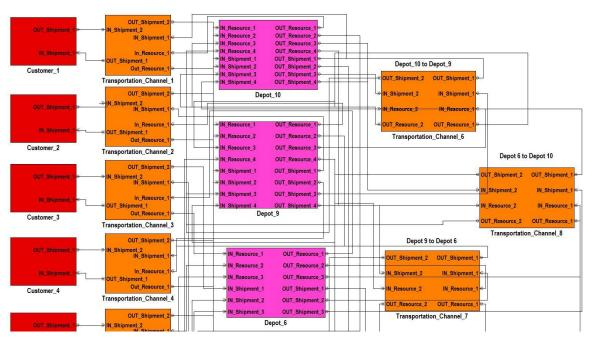




1/31/2017



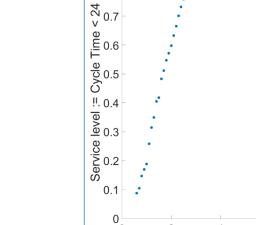
### Resource Selection – How many trucks?



**Goal**: Capture and evaluate the behavioral aspects of the system using discrete event simulation.

**Strategy**: Generate a DES that simulates a probabilistic flow of commodities through the

system.



9.0 8.0

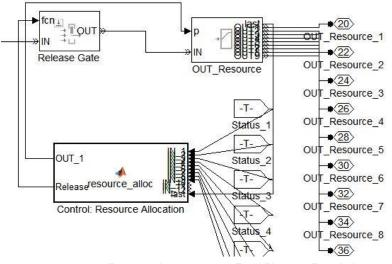
- For each candidate supply chain network structure, generate a portfolio of solutions to the fleet sizing problem
- Trade-off cycle time/service level and resource investment cost





Transportation Resource Investment Cost

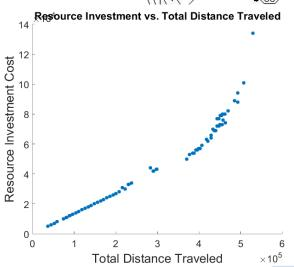
### Configure Control Policies – Which Truck? When?

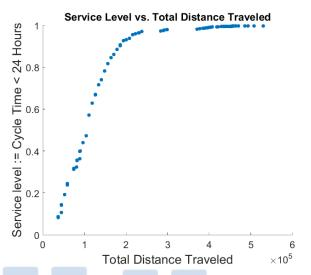


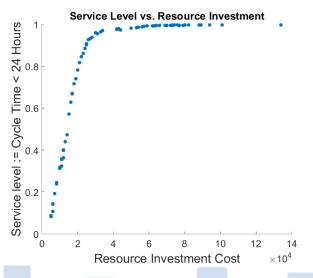
**Goal**: Select and design a detailed specification of the control policies for assigning trucks to pickup/dropoff tasks at customers.

**Strategy**: Generate a high-fidelity simulation that is detailed enough to fine-tune resource and control behavior.

Trade-off Service Level, Capital Costs, and Travel Distance





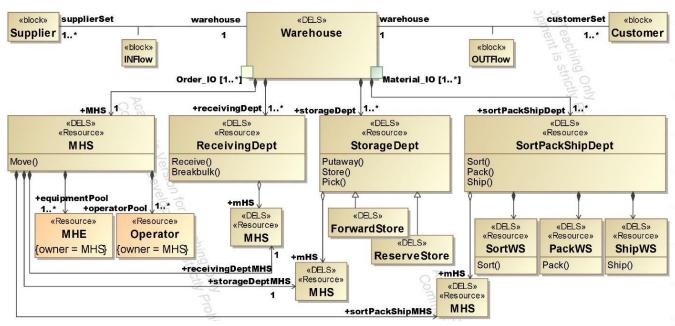




Standards and Technology U.S. Department of Commerce

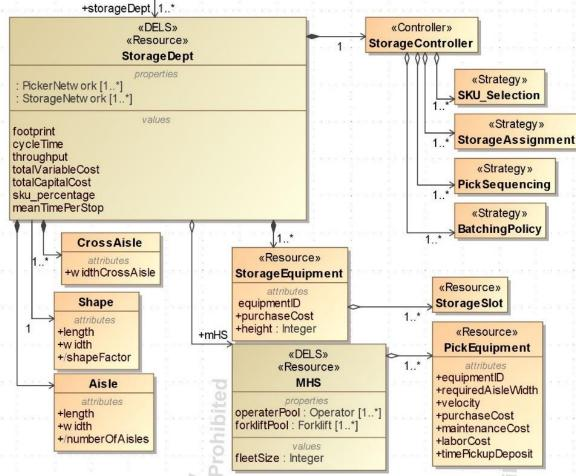


### Warehouses



#### Same Strategy:

- Start with a system model,
- Generate simulation models and analysis models (decision support),
- Generate candidate designs.

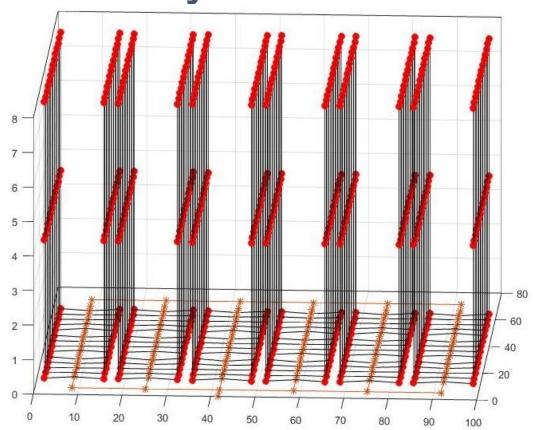






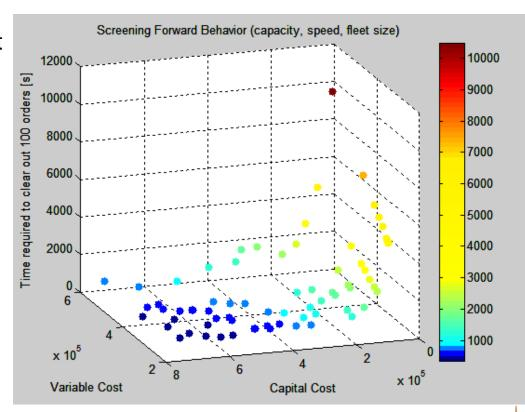


### **Analysis Model Generation**



Metrics to support decision making:

- time required to clear out 100 orders (proxy for throughput),
- average time per tour (proxy for cycle time),
- capital cost,
- variable cost



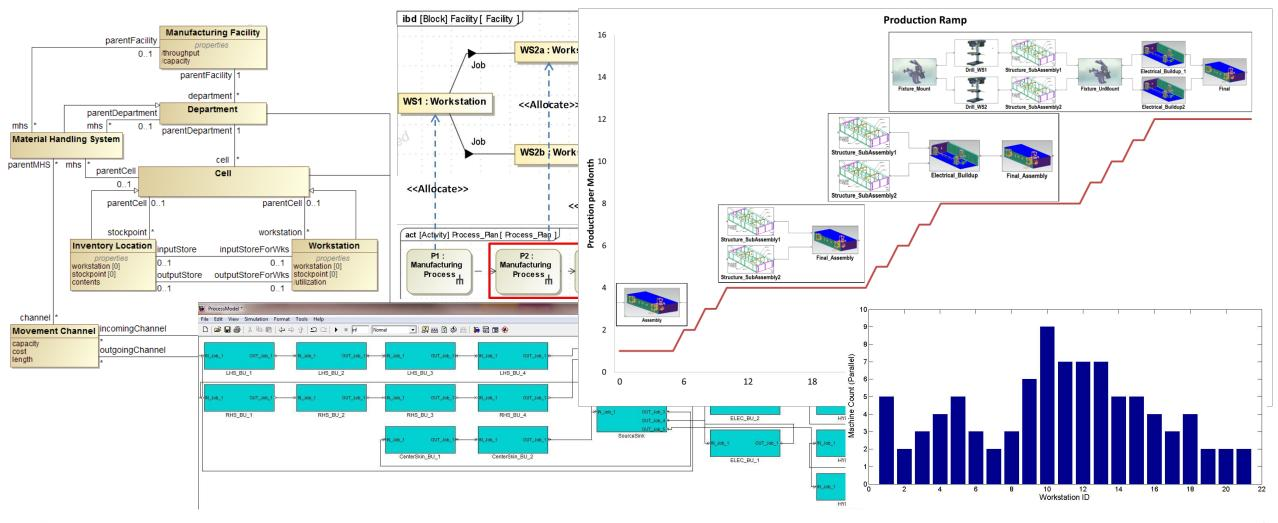
For each layout, simulation model evaluates the performance of the storage and retrieval behavior and control







### Manufacturing Facilities









### Why do it this way?

- Mediate simulation and optimization tools with an explicit system model
  - A formal system model enables a greater degree of (semantic) interoperability
  - Generate many simulation models from the system model at varying degrees of fidelity, aggregation, and approximation
- Interoperability based on a formal domain model allows tailoring of analysis methods to take advantage of domain-specific strategies.
  - Optimization heuristics
  - Advances in simulation and computing technology
  - Integrate with information systems for real-time data, providing decisionsupport, and executing operational control







### Where do we want to go?

- INCOSE MBSE Initiative Challenge Team on DELS Modeling
  - Single community for modeling DELS
    - Investigate crossover with transportation and healthcare WGs
- Connect to and engage with production system and logistics organizations
  - For every company that would like to see the benefits of MBSE in their manufacturing and supply chain organizations







### For more information

leon.mcginnis@isye.gatech.edu timothy.sprock@nist.gov conrad.bock@nist.gov







#### 2017 annual INCOSE international workshop

Los Angeles, CA, USA January 28 - 31, 2017

www.incose.org/IW2017

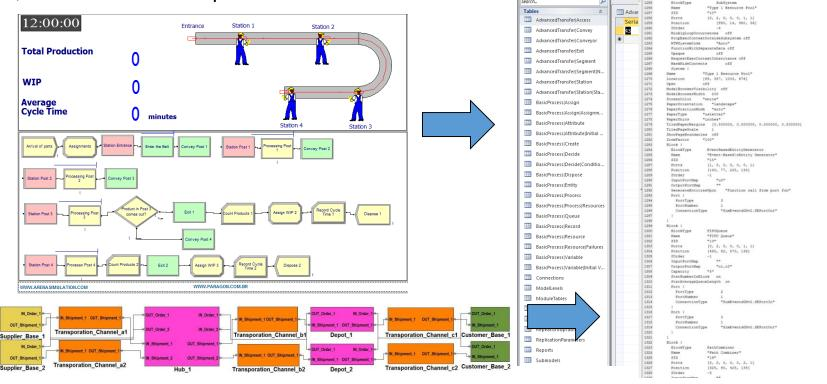


### Domain Specific Challenges

Difficulties arise in applying current M2M methodologies for code generation to generating discrete event simulation.

Many popular simulation tools fail to store their models in a well-structured and accessible

format, for which there is a published schema.

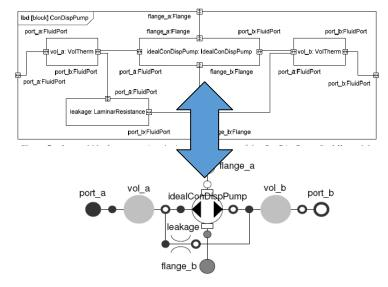






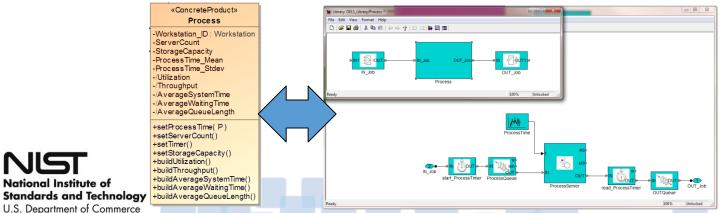
#### Why is Discrete Event Simulation Hard?

OMG's SysML-Modelica Transformation (SyM), Version 1.0



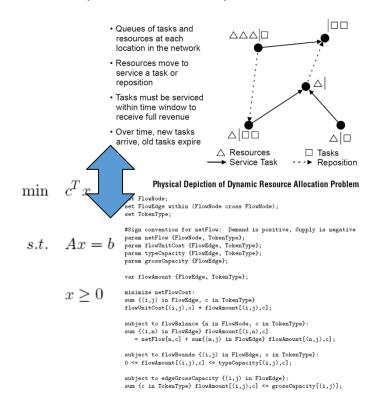
COTS Discrete Event Simulation languages lack a common abstraction and implementation

National Institute of





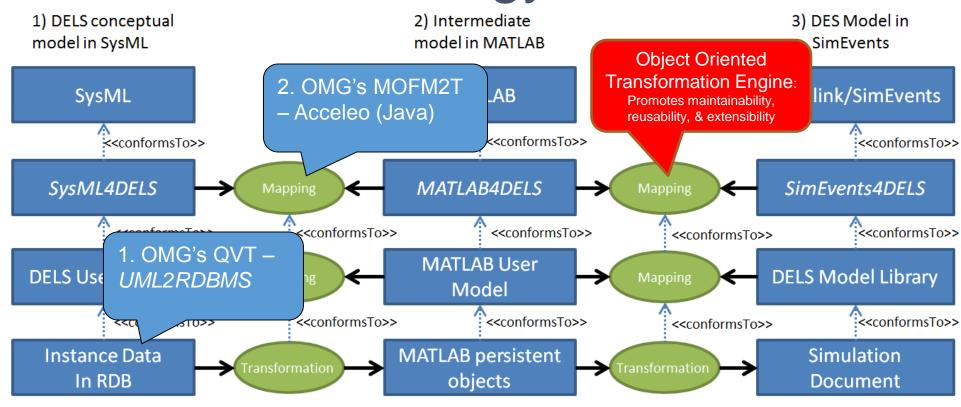
#### Discrete Optimization has a canonical set-based abstraction (Thiers, 2014)







### **Transformation Strategy**







### Result: Seamless Integration of Components Represented in Different Formalisms

NIST



